

TECHNOLOGY ACQUISITION PROCESS

Presented by:
Cambridge West Partnership, LLC

Table of Contents

Purpose of the Document	3
District Environment	3
Mission, Vision, Value and Goals	3
Current Technology Environment	5
Current Technology Acquisition Approval Process	5
District-wide Technology Organization	6
District Information Systems	6
Campus Information Technology Departments	6
Summary of Student, Staff and Administration Perspectives regarding Technology	7
Correlation Between District and Campus Goals	9
Proposed Acquisition Process Flow	. 10
Proposed Acquisition Process Documents	11
Program/Administrative Reviews	11
Project Proposal/Total Cost of Ownership	
Prioritization Rubric	11
Appendix A – Example Project Request Form & TCO Analysis	12
Appendix B - Project Prioritization Matrix	15

Purpose of the Document

The purpose of the *Technology Acquisition Process* is to clearly document for all constituents the process for technology acquisition, approval, prioritization and implementation at State Center Community College District. In addition, this document recommends changes for improvement in the process that will streamline the approval process, identify the total cost of ownership including one-time and ongoing costs, improve communications and provide consistent information for prioritization of projects.

During the process of developing the *District-wide Technology Plan 2019-2022*, constituents across the District overwhelming agreed that a clear and well-documented process for the acquisition of technology would be very beneficial. As a result, the following initiative was proposed:

9.a.2 Review, optimize, document and widely distribute the process for technology (hardware and software) acquisition including involvement of appropriate IT and purchasing department resources (III.C.2)

This document is designed to address this initiative.

District Environment

Mission, Vision, Value and Goals

The SCCCD District Strategic Plan 2017-2020 identified the Mission, Vision, Core Values and Goals. The Mission, Vision, Core Values and Goals also provide the focus for this analysis and the resulting recommendations. Highlighted are those items that indicate a well-documented technology acquisition process is needed:

Mission Statement

State Center Community College District (SCCCD) is committed to empowering our colleges in their efforts to promote exemplary educational opportunities and to provide safe, inclusive, and supportive learning environments leading to student success and global competitiveness which will transform our region.

Vision Statement

Empowering through Educational Excellence

Core Values

STEWARDSHIP

We are committed to the enhancement, preservation, conservation, and effective utilization of our resources.

COLLABORATION

We are committed to fostering a spirit of teamwork internally with our students, faculty, classified professionals and administrators while expanding our external partnerships with education, industry, and our community.

INTEGRITY

We are accountable, transparent and adhere to the highest professional standards.

INNOVATION

We are committed to an educational environment promoting actions and processes that create new methods, ideas, or products.

INCLUSIVITY

We are committed to and intentional in creating an environment that cultivates, embraces, and celebrates diversity.

Goals

EXCELLENCE IN EDUCATION

SCCCD is committed to empowering our colleges to cultivate excellence in educational programs and student support services.

INSTITUTIONAL EFFECTIVENESS

SCCCD is committed to data-informed but people-driven continuous quality improvement of processes and resources.

LEADER IN HIGHER EDUCATION AND COMMUNITY COLLABORATION

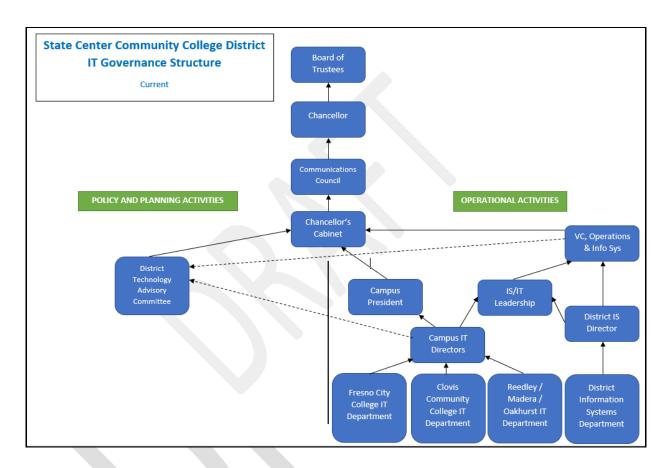
SCCCD is committed to being a force for positive change by expanding partnerships in education and workforce development.

Most significant to consider in the *Technology Acquisition Process* is the goal of Institutional Effectiveness and the values of stewardship, collaboration and innovation.

Current Technology Environment

Current Technology Acquisition Approval Process

The current District-wide IT Governance structure used in decision making is depicted below:



This IT Governance Structure describes the decision-making environment under which the staff currently operates. Approvals of projects and setting of priorities are determined through this decision-making process.

In a separate document regarding IS/IT Governance, CWP recommends the addition of an operational committee to assist the IS department in making operational decisions. The software acquisition process presented in this document is based on the implementation of that recommendation.

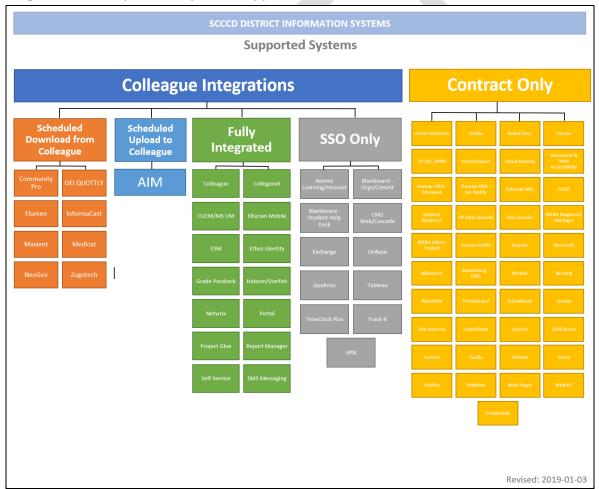
District-wide Technology Organization

District Information Systems

The District Information Systems Department (IS) works very closely with the Campus IT Departments to support the full range of IT-related capabilities in the District. The IS Department provides the following services for the entire District:

- Enterprise Resource Planning System (Colleague) and related systems
- Telephony
- Internet Services
- Wide-Area Network
- Teleconferencing
- Helpdesk

The diagram below depicts the systems supported:



Campus Information Technology Departments

The Campus IT Departments are responsible for PC support, LAN support, classroom IT support, student/employee help desk support, specialized computer driven equipment, local web and

client/server applications, databases, virtualization, data center operations, VDI and campus resources such as shared folders. Each campus has its own decision-making processes for technology acquisition that are completed before requests are forwarded for discussion and funding at the District level.

Summary of Student, Staff and Administration Perspectives regarding Technology

During the development of the SCCCD District-wide Technology Plan 2019-2022 interviews and surveys resulted in thirty-six (36) key items to be included in the plan numbered below in priority order. These items were grouped into ten (10) strategic themes. Below are the results of the consolidation. Highlighted are those key items that should also be considered when determining the technology acquisition process:

State Ce	nter Community College District
	Technology Plan Summit
	Strategic Themes
Strategic Theme	Key Items
Effective Planning	1. IT Project List assessed, prioritized, managed and communicated; software evaluation process documented; clear goals; who screams the loudest gets projects done; IT says "Yes" to everything
	13. Assess equipment (network, servers, storage, A/V etc.); replacement planning; performance improvement; Wi-Fi is not working well in all locations; equipment disposal
	15. Plan for support of mission critical applications; administrative reviews; IT departments in reactive mode; focus on the agreed upon system
	16. Leadership and vision for meeting technology demands; Strategic Planning on an ongoing basis
	24. Align with District/campus plans; i.e. Facilities Master Plan, Distance Education, Technology Plan, etc.
	25. Link plan to student success initiatives like Guided Pathways etc. which are clearly defined and used for prioritization; define how technology can help us meet the goals in these areas
	27. Identify new systems that make the institution better; i.e. staff more effective and efficient
	29. Leverage Statewide projects
	32. Annual Review of the plan is part of the plan
Adequate Staff and Resources	2. Organizational review and staffing analysis; roles and responsibilities between campus and district defined; review of job descriptions and required skills; why not centralized management; need at CIO; succession planning
Adequate Stair and Resources	8. IT departments unable to meet demand; result in end arounds or duplicate systems; IT departments not working together; no incentive to coordinate; IT (campus and District) not involved from beginning
	17. Help for end users-staff and students; shared help desk; after hours support plan; self-help services i.e. question answering

	33. District as a support organization to campuses
	36. Inadequate work space for technical staff
Effective Policies/Procedures/ Standards/Guidelines	3. Policies/procedures/guidelines/standards need to be reviewed, documented, standardized across District, agreed too and followed; currently based on personal integrity; construction standards; drone policy 9. Data Governance; too many people have too much access; shadow systems; some need more access to do their jobs
	21. Interface to outside systems; integration of systems
	28. Accessibility standard
Secure Data and Systems	4. Security planning and assessment, standards and proper staffing; mitigate risks i.e. Active Directory; consider a Security Officer
Effective Governance and Decision Making	5. IT Governance needs to be reviewed, strengthened, clarified, documented; constituents not getting information about issues and decisions; clarify role of DTAC; each campus does their own thing; need a CTO to represent the department 6. Review, clarify, document and enhance technology decision-making process
Effective Communications/Training	10. Training on systems and security for users; technical staff in need of more training; cross training of technical staff; training for new employees 11. Better communications across the District; improved emergency communications; outage notifications
	17. Help for end users-staff and students; shared help desk; after hours support plan; self-help services i.e. question answering
Optimization of Technology	28. Accessibility support 12. Systems portfolio analysis; how will we sustain all systems; eliminate duplication; ensure continued operation; licensing needs reviewed; minimize customizations
	14. Standardization of systems and equipment across the District for effectiveness and efficiency; i.e. Help Desk, Network, etc.
	20. Evaluate ERP (Colleague); assess effectiveness and use; leverage capabilities
	22. Email is limiting ability to do work; postmaster accounts not used properly
	23. Use economies of scale when acquiring and/or managing technology across the District; inefficiencies
	29. Leverage Statewide projects
Process Improvement	30. Cloud evaluation for systems 18. Review technology acquisition processes; document and communicate 19. Business process analysis and alignment with systems; streamline processes
Emergency Preparedness	7. Disaster recovery/business continuity planning; safety of data centers; fire suppression
Support Instruction	26. Support for instruction and curriculum development including LMS; Canvas support from one campus; pedagogy to drive technology

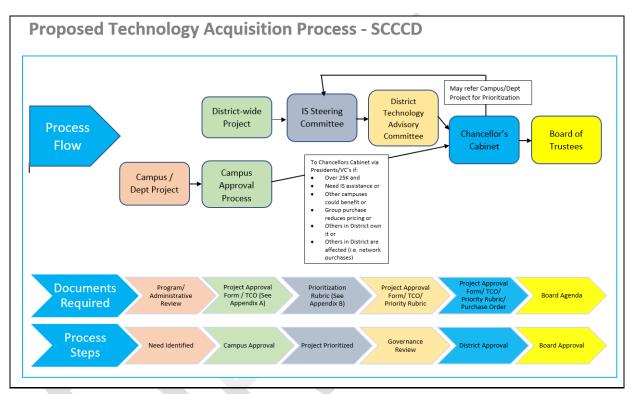
Correlation Between District and Campus Goals

Technology goals across the District also correlate with the District Strategic Goals and District Strategic Themes. The chart below shows the correlation and the highlighted areas also indicate the need for streamlined effective processes in technology acquisition:

District Strategic Goal	District Strategic Themes	Fresno City College Goals	Reedley College Goals	Clovis Community College Goals
Excellence in Education	Support Instruction	1,4,5	1,2,4	2,3,4
Institutional Effectiveness	Effective Planning	3	<mark>1,5</mark>	<mark>2,4</mark>
Institutional Effectiveness	Adequate Staff and Resources	1,2,3,4,5	1,2	1,2
Institutional Effectiveness	Effective Policies / Procedures / Standards / Guidelines		4	3,4
Institutional Effectiveness	Secure Data and Systems			
Institutional Effectiveness	Effective Governance and Decision-making	3,6		
Institutional Effectiveness	Effective Communications and Training	5	3	
Institutional Effectiveness	Optimization of Technology	1,2	<mark>1,2,4</mark>	1,2,4
Institutional Effectiveness	Process Improvement	4		
Community Collaboration	Emergency Preparedness			

Proposed Acquisition Process Flow

Based on the addition of the operational committee (labeled IS Steering Committee in the diagram below), the following process for acquisition of District-wide technology resources and would provide for campus autonomy in local projects while establishing coordination for technology acquisitions that could be shared, could benefit all campuses and the District or affects District-wide systems. The new proposed process is depicted below:



Projects/systems could be proposed from either the campus or at the District level. If a project originates at the campus and is over \$25K and requires IS resources to complete, could be beneficial to other campuses, could get better pricing from a group purchase, has been acquired elsewhere in the District or the purchase affects other systems in the District (i.e. Network equipment) the proposal is taken by the appropriate President or Vice Chancellor to Chancellor's Cabinet. Chancellor's Cabinet could approve or refer the project to the IS Steering Committee for prioritization prior to approval.

If the Project is District-wide the proposal proceeds directly to IS Steering. Appendix A contains a recommended Project Request Form for the project proposal as well as an analysis of the Total Cost of Ownership (TCO). TCO analysis is beneficial to understand the on-going as well as one-time costs associated with technology acquisition and is identified in Accreditation standards.

The IS Steering Committee makes a recommendation on the prioritization of all District-wide projects or campus-based projects referred to them by Chancellor's Cabinet. A recommended rubric for prioritization is contained in Appendix B. Quarterly or as projects are identified, the prioritization of projects is reviewed and approved at the District Technology Advisory Committee (DTAC) to ensure input from all constituent groups. The DTAC forwards their recommendation of project priority to Chancellor's Cabinet for approval.

Items which meet specific criteria, based Board Policy and Administrative Regulation are presented to the Board for approval.

Proposed Acquisition Process Documents

Program/Administrative Reviews

Each campus and the District have various processes for their respective reviews, but these reviews should drive the requests for technology acquisition through the campus and District planning process.

Project Proposal/Total Cost of Ownership

Appendix A contains an example form that can be used to request a project. It can be used for both campus and District projects. It captures key information such as general project information and description, objectives, level of effort, impact to the institution and costs over 5 years. Proposers identify appropriate District and Campus goals met by the project.

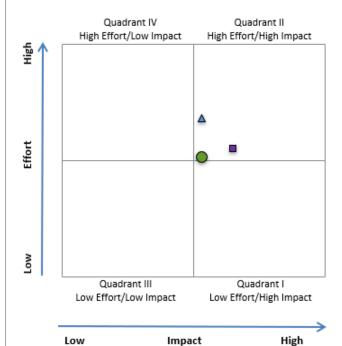
Prioritization Rubric

Appendix B contains an example form that can be used by DTAC to evaluate the priority of projects along with the Project Proposal/Total Cost of Ownership. This can be done collectively by DTAC or individually and then DTAC reviews the results and prioritizes.

Appendix A – Example Project Request Form & TCO Analysis

Please fill out all sections of this document electronically in Excel (i.e. don't fill out by hand). Please note that many of the cells in this spreadsheet contain dropdown values (which will appear when you put your cursor in a cell). After this document is filled out please submit it to chair of the I.S. Steering Commitee. Section 1: General Project Information **Project Title:** Oracle Database Enterprise License Project Description: Upgrade our Oracle Database Licensing from processor-based to enterprise-wide. Submitted To: Click here for contact info Chancellor's Cabinet Project Sponsor: Sponsor's Department: Information Services Sponsor's Phone: Sponsor's Email: Requested Completion Date: **Date Submitted:** 17-May-17 31-Aug-17 Has project been discussed w/IT? If so, with Whom? Yes Has funding already Not Funded Have non-IT human resources No already been identified/assigned? been secured? Section 2: Project Classification (affects Impact axis) Add or increase functionality/efficiency Project Primary Category: Project Secondary Category: IT infrastructure enhancements Section 3: Project Objectives and Criticality (affects Impact axis) Strategic Alignment: dentify Specific Objectives: Goal 2 Indirectly Aligned w/1 or More (click here to see list) **Current Operations** Sponsor's Priority: Medium Section 4: Project Impact/Significance to User Base (affects Impact axis) Students Who Benefit: Moderate Amt. of Students **Employees Who Benefit:** Moderate Amt. of Employees Financial Impact (annual savings or new Client Impact (client time savings Impact < \$1k Saves <= 10 hrs per wk income as a result): as a result): Satisfaction Improvement value to **Probability of Realized Benefits Guaranteed Probability** Moderate Leverage Potential (can be used by Medium Future Resource Impact: High users on other campuses and/or (likelihood that more functionality will be requested as a result) external partners) Section 5: Project Effort (affects Effort axis) (please contact IT if you need assistance with this section. Click here to see a list of depts.) Implementation Participants: 1 Department Name the Participating Information Services (number of departments) Departments: Ongoing IT FTE Support Required: FTE < .25 Please Describe IT FTE: Maintenance, administration, migration Ongoing Non IT FTE Support Required: Please Describe Non IT FTE: FTE < .25 None required Implementation Hard Costs: Cost >= \$100k Please submit detailed cost breakdown (click here) Ongoing Hard Costs: Please submit detailed cost breakdown (click here) Cost >= \$50k Time to Implement: 40 hrs <= Time < 80 hrs (includes combination of IT and non-IT implementation hours) **Business Process Changes Required:** No business process will change as a result Accesibility Status: Product(s) do not meet accessibility requirements but fill a business need Complexity of Implementation: Minimal (minimal system impacts or few dependencies) Section 6: Final Effort/Impact Score (for: Oracle Database Enterprise License) These values will automatically be calculated by this application after Calculated Impact: sections 2-5 above are completed. Calculated Effort: **IS Steering Adjusted Impact** 6.50 I.S. Steering manually enters these. If IS Steering agrees w/Calculated values above, enter those values here. If not involved enter 0's. IS Steering Adjusted Effort Chancellor's Cabinet Adjusted Impact 5.30 Chancellor's Cabinet manually enters these. If Chancellor's Cabinet agrees w/Calculated values above, enter those values here. If not Chancellor's Cabinet Adjusted Effort 6.80 involved enter 0's.

Effort/Impact Quadrant



The Effort/Impact Quadrant is a tool that will assist in prioritization of projects. Most desirable projects are those that fall in quadrant I (low effort/high impact), whereas least desirable projects are those that fall in quadrant IV (high effort/low impact). Please note that this tool is only intended to assist with identifying desirability as derived from effort/impact, but the actual prioritization of the collection of project proposals in relation to each other must be done via analysis and governance in I.S. Steering and Chancellor's Cabinet

Sections 2 – 5 in this document contain data elements that are used to calculate an initial placement for this project in the Effort/Impact Quadrant. I.S. Steering and Chancellor's Cabinet should then review all data elements, and should make manual adjustments to the project's placement in the Prioritization Quadrant (by manually supplying values in cells above in Section 6.

- Proposer's Calculated Effort/Impact (LEGAL MANDATE)
- Proposer's Calculated Effort/Impact (no legal mandate)
- IS Steering Adjusted Effort/Impact
- △ Chancellor's Staff Adjusted Effort/Impact

Section 7: Effort/Impact Criteria overvie	w (click here to view Effort/Impac	t Matrix)	
Required Service/Product	N/A		
Strategic Alignment	Indirectly Aligned w/1 or More	Objectives: Goal 2	
Value to Users	Low value	Low time savings	
Importance to Risk Mitigation	N/A		
Leverage Potential	Medium		
Total Cost of Ownership	\$880,658	Not Funded	
Significance to User Base	Moderate impact	Moderate Amt. of Students	Moderate Amt. of Employees

Total Cost of Ownership (TCO)

Project Proposal		,,				,	y considered based on the answers in sections 2-5 in the
mplementation Hard Costs							
Hardware	Year 1 Ye \$0.00	ear 2	Year 3	Year 4	Year 5	Total \$0.00	Detailed Description
(Includes Clients, Network, Servers)	\$0.00					30.00	
Software	\$103,685.37	\$103,685.37	\$103,685.37			\$311,056,11	Oracle Database Enterprise License
(Includes Application, Client, Database,	\$103,065.57	3103,063.37	\$103,063.37			3311,030.11	Oracle Database Enterprise License
Licensing, Server)							
Other Equipment	\$0.00					\$0.00	
						l	
Training	\$0.00					\$0.00	
						i	
Materials/Supplies	\$0.00					\$0.00	
						i	
External Labor	\$0.00					\$0.00	
External Services	\$0.00					\$0.00	
and a service of the	55.00					I	
Accessibility Costs	\$0.00					\$0.00	
Accessionity costs	\$0.00					30.00	
0	60.00						
Security Costs	\$0.00					\$0.00	
	**********	4	4	40.00	40.00	4	
Total Implementation Hard Costs Ongoing Hard Costs	\$103,685.37	\$103,685.37	\$103,685.37	\$0.00	\$0.00	\$311,056.11	
Oligonig Hard Costs	Year 1 Ye	ear 2	Year 3	Year 4	Year 5	Total	Detailed Description
Hardware	\$0.00		rear o		l l	\$0.00	
						!	
Software/Licensing	\$145,875.04	\$150,251.29	\$154,758.83	\$159,401.59	\$164,183.64	\$774,470,40	Oracle DB Enterprise License support
, ,				' '	' '	1	
Other Equipment	\$0.00					\$0.00	
						,	
Training	\$0.00					\$0.00	
Truining	30.00						
Materials/Supplies	\$0.00					\$0.00	
(Includes Office Supplies, Operational	\$0.00					\$0.00	
Supplies)						i	
Contracted Services/External Labor	\$0.00					\$0.00	
(Includes Administration, Installation,							
Maintenance, Help Desk)						<u> </u>	
External Services	\$0.00					\$0.00	
						i	
Other	\$0.00					\$0.00	
Cost Savings	-\$75,446.00	-\$77,709.38	-\$80,040.66	-\$82,441.88	-\$84,915.14	-\$400,553.06	Oracle DB licences traded in
						!	
Cost Savings	-\$4,097.00	-\$4,219.91	-\$4,346.51	-\$4,476.90	-\$4,611.21	-\$21,751.53	Degreeworks database licenses retired
						l I	
Cost Savings	-\$4,929.00	-\$15,609.00	-\$15,609.00	-\$15,609.00	-\$15,609.00	-\$67,365.00	SQL Server licences retired
Total Ongoing Hard Costs by Year	\$61,403.04	\$52,713.00	\$54,762.66	\$56,873.81	\$59,048.30	\$284,800.81	
	001,100.04	ŲJ2,, 25.00	\$5.,7.52.00	\$55,575.01	\$55,5 10.50	1 020.,000.01	
	4		I				
Five Year Ongoing Hard Costs	\$122,806,08	\$105,426,00	\$109,525,32	\$113,747.62	\$118,096,50	I \$569.601.62	· · · · · · · · · · · · · · · · · · ·
Five Year Ongoing Hard Costs Total Cost of Ownership	\$122,806.08 \$880,657.73	\$105,426.00	\$109,525.32	\$113,747.62	\$118,096.59	\$569,601.62	

Appendix B – Project Prioritization Matrix

Project Prio	oritization Ma	trix
CRITERIA	WEIGHT	SCORING VALUES
equired Service/Product (are any of these true?)		Range: 0-9
• Mandate from Feds, State, CCC System Office,		
Board, Chancellor or Campus		0: None are true
Legal/ Regulatory Compliance	5	3: one is true
Impacts Core/Foundational Service		6: two are true
Other Services/Products Depend On It		9: all are true
		Weighted Score:
trategic Alignment		Range: 0-9
State Initiatives		0: aligns with none
BoT Strategic Directions		3: aligns with one
Chancellor Goals	4	6: aligns with two
Campus Directions, Goals and Action Areas		9: aligns with all
Department Priorities		Weighted Score:
alue to Users		Range: 0-9
Students	-	0: little value to users
Staff/Administrators		3: some value to users
Faculty/Counselors	4	6: A lot of value to users
CCCO System		9: Essential/critical to users
External partners		Weighted Score:
nportance to Risk Mitigation		Range: 0-9
inportance to hisk windgation		0: little risk to district, campus or
		users if not offered
		3: some risk to district, campus or
Would the district, campus or user base be	3	users if not offered
exposed to a risk or impact if the service or		6: much risk to district, campus or
product were not implemented or offered?		users if not offered
		9: high risk to district, campus or
		users if not offered
		Weighted Score:
everage Potential		Range: 0-9
		0: little leverage potential, isolated
Multiplier effect: Service or product can be		service
leveraged for other users on other campuses	3	3: some leverage
and/or adds value for external partners		6: much leverage 9: Service could be reveraged by
	l L	many
		Weighted Score:
otal Cost of Ownership		Range: 0-9
	l L	0: not funded
Includes Implementation and Maintenance	2	4: partially funded
Costs, including purchase, licensing, training,		9: fully funded
support		
		Weighted Score:
		Range: 0-9
		0: low impact, low number of users
iifi to User Base		3: low impact, high number of users
ignificance to User Base	2	6: high impact, low number of users
		9: high impact, high number of users
		Weighted Score:
		TOTAL PROJECT SCORE: